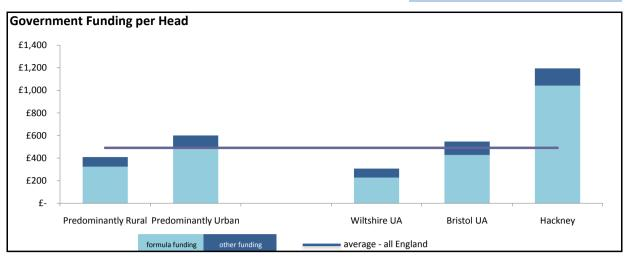
Analysis of Council Funding, Council Tax and Spending Power by Local Authority

Authority: Wiltshire UA

First Comparator: Second Comparator: Hackney

Bristol UA

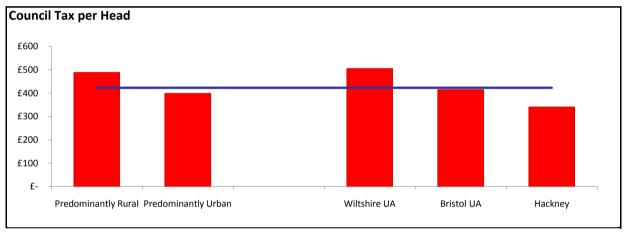


Funding per Head Comparison

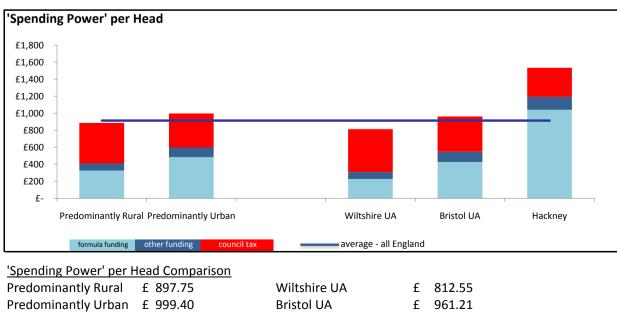
Average All England

£ 914.18

	<u>Formula</u>	<u>Otł</u>	ner Grants		For	mula	Otł	ner Grants
Predominantly Rural	£ 324.41	£	85.21	Wiltshire UA	£	228.44	£	79.56
Predominantly Urban	£ 486.96	£	114.34	Bristol UA	£	427.71	£	119.30
Average (All England)	£ 390.49	£	100.60	Hackney	£1	,041.39	£	152.85



Council Tax per Head Comparison								
Predominantly Rural	£ 488.12	Wiltshire UA	£	504.55				
Predominantly Urban	£ 398.10	Bristol UA	£	414.20				
Average All England	£ 423.09	Hackney	£	339.97				



Hackney

£ 1,534.21