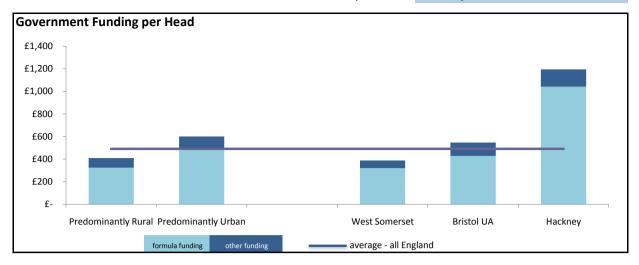
Analysis of Council Funding, Council Tax and Spending Power by Local Authority

Authority: West Somerset

First Comparator: Second Comparator:

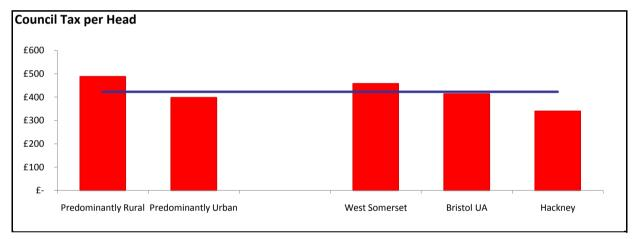
Bristol UA Hackney



Funding per Head Comparison

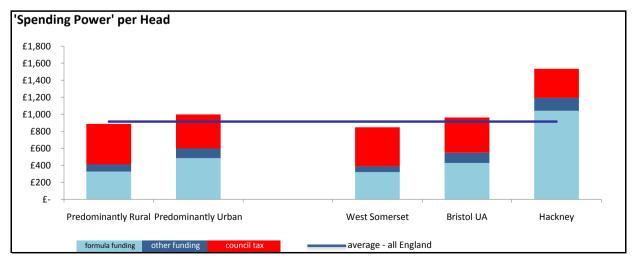
Predominantly Rural £ 324.41 £ 85.21
Predominantly Urban £ 486.96 £ 114.34
Average (All England) £ 390.49 £ 100.60

West Somerset Bristol UA Hackney Formula Other Grants
f 320.10 f 68.61
f 427.71 f 119.30
f 1,041.39 f 152.85



Council Tax per Head Comparison

Predominantly Rural £ 488.12 Predominantly Urban £ 398.10 Average All England £ 423.09 West Somerset f 457.52 Bristol UA f 414.20 Hackney f 339.97



'Spending Power' per Head Comparison

Predominantly Rural £ 897.75
Predominantly Urban £ 999.40
Average All England £ 914.18

 West Somerset
 £ 846.24

 Bristol UA
 £ 961.21

 Hackney
 £ 1,534.21