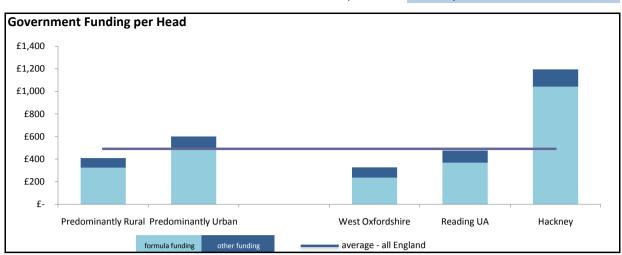
Analysis of Council Funding, Council Tax and Spending Power by Local Authority

Authority: West Oxfordshire

First Comparator: Hackney Second Comparator:

Reading UA



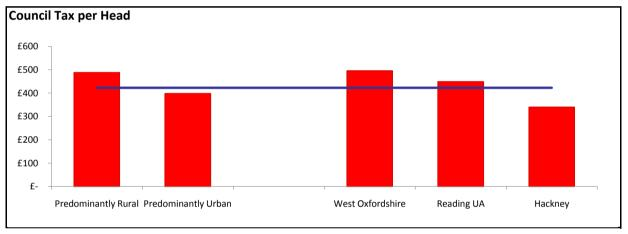
Funding per Head Comparison

Predominantly Urban £ 999.40

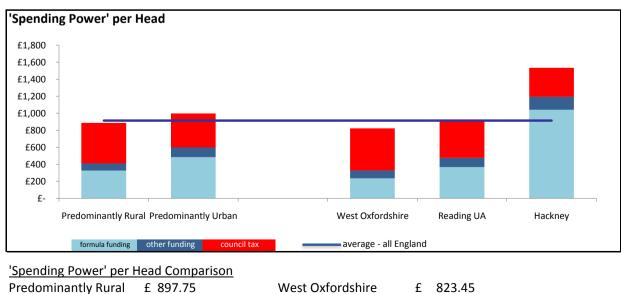
£ 914.18

Average All England

	<u>Formula</u>	<u>Otł</u>	ner Grants		For	<u>mula</u>	<u>Ot</u> ł	ner Grants
Predominantly Rural	£ 324.41	£	85.21	West Oxfordshire	£	236.39	£	91.47
Predominantly Urban	£ 486.96	£	114.34	Reading UA	£	367.80	£	108.05
Average (All England)	£ 390.49	£	100.60	Hackney	£	L,041.39	£	152.85



<u>Council Tax per Head Comparison</u>							
Predominantly Rural	£ 488.12	West Oxfordshire	£	495.59			
Predominantly Urban	£ 398.10	Reading UA	£	449.10			
Average All England	£ 423.09	Hackney	£	339.97			



Reading UA

Hackney

£ 924.94

£ 1,534.21