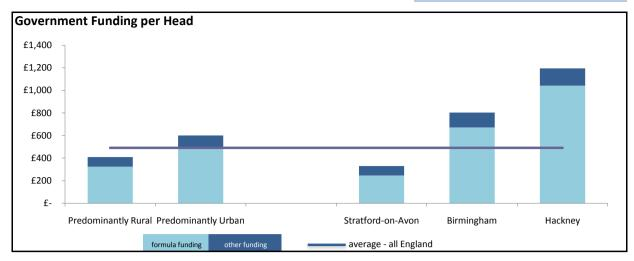
Analysis of Council Funding, Council Tax and Spending Power by Local Authority

Authority: Stratford-on-Avon

First Comparator: Second Comparator:

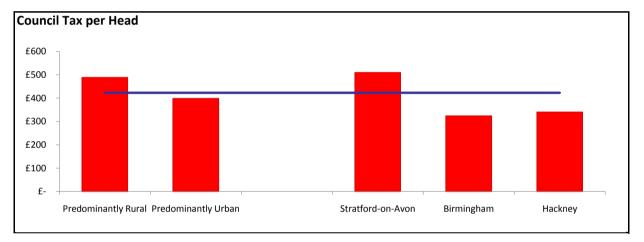
Birmingham Hackney



Funding per Head Comparison

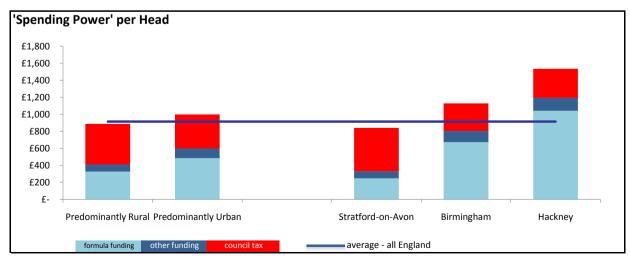
Predominantly Rural £ 324.41 £ 85.21
Predominantly Urban £ 486.96 £ 114.34
Average (All England) £ 390.49 £ 100.60

Stratford-on-Avon Birmingham Hackney Formula Other Grants
f 245.85 f 84.41
f 671.92 f 132.21
f 1,041.39 f 152.85



Council Tax per Head Comparison

Predominantly Rural £ 488.12 Predominantly Urban £ 398.10 Average All England £ 423.09 Stratford-on-Avon £ 509.28 Birmingham £ 323.47 Hackney £ 339.97



'Spending Power' per Head Comparison

Predominantly Rural £ 897.75 Predominantly Urban £ 999.40 Average All England £ 914.18 Stratford-on-Avon £ 839.54
Birmingham £ 1,127.60
Hackney £ 1,534.21