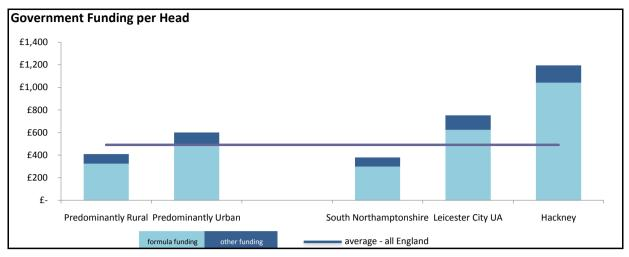
Analysis of Council Funding, Council Tax and Spending Power by Local Authority

Authority: South Northamptonshi

First Comparator:

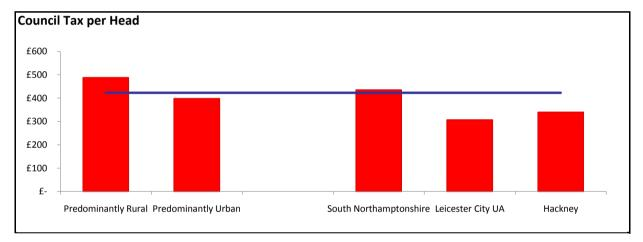
Leicester City UA

Second Comparator: Hackney



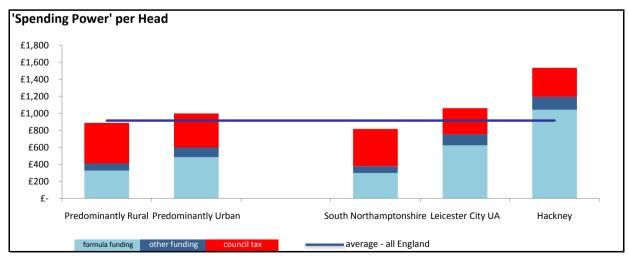
Funding per Head Comparison

Predominantly Rural £ 324.41 £ 85.21
Predominantly Urban £ 486.96 £ 114.34
Average (All England) £ 390.49 £ 100.60



Council Tax per Head Comparison

Predominantly Rural £ 488.12 Predominantly Urban £ 398.10 Average All England £ 423.09 South Northamptonshi £ 435.31 Leicester City UA £ 306.77 Hackney £ 339.97



'Spending Power' per Head Comparison

Predominantly Rural £ 897.75 Predominantly Urban £ 999.40 Average All England £ 914.18 South Northamptonshi £ 814.45 Leicester City UA £ 1,059.14 Hackney £ 1,534.21