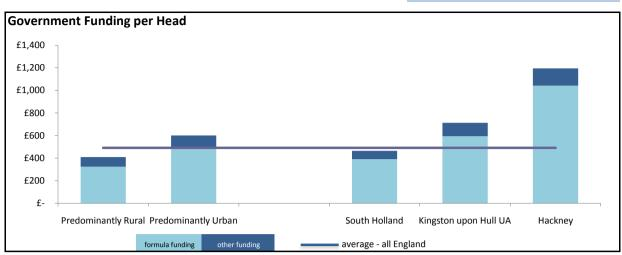
Analysis of Council Funding, Council Tax and Spending Power by Local Authority

Authority: South Holland

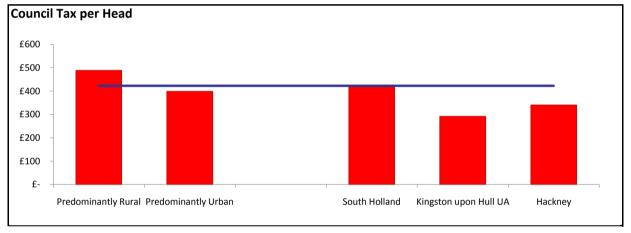
First Comparator: Second Comparator:

Kingston upon Hull UA Hackney

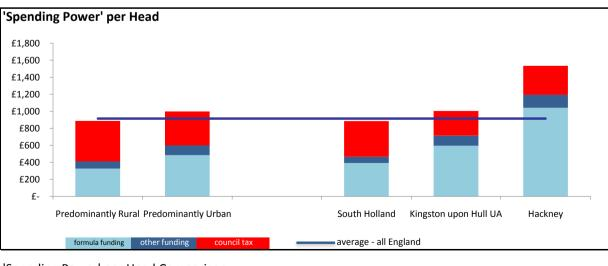


Funding per Head Comparison

	<u>Formula</u>	Other Grants			<u>Formula</u>		Other Grants	
Predominantly Rural	£ 324.41	£	85.21	South Holland	£	390.79	£	74.36
Predominantly Urban	£ 486.96	£	114.34	Kingston upon Hull UA	£	594.22	£	118.95
Average (All England)	£ 390.49	£	100.60	Hackney	£ 1	L,041.39	£	152.85



Council Tax per Head C	<u>Comparison</u>		
Predominantly Rural	£ 488.12	South Holland	£
Predominantly Urban	£ 398.10	Kingston upon Hull UA	£
Average All England	£ 423.09	Hackney	£



'Spending Power' per Head Comparison Predominantly Rural f 897 75 Predominantly Urb

Predominantly Rural	£ 897.75	South
Predominantly Urban	£ 999.40	Kingst
Average All England	£ 914.18	Hackn

South Holland	£	884.21
Kingston upon Hull UA	£ 1	,003.98
Hackney	£ 1	,534.21

419.06

290.81 339.97