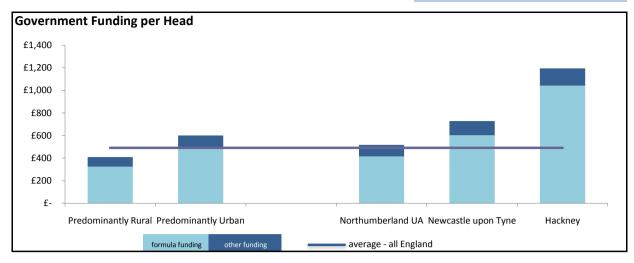
Analysis of Council Funding, Council Tax and Spending Power by Local Authority

Authority: Northumberland UA

First Comparator:
Second Comparator:

Newcastle upon Tyne

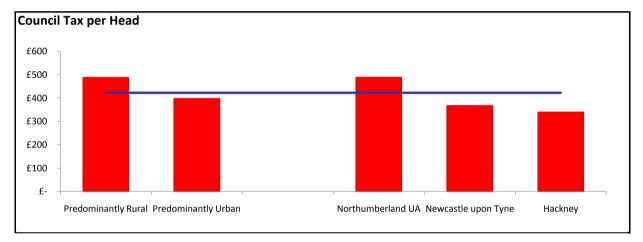
Hackney



Funding per Head Comparison

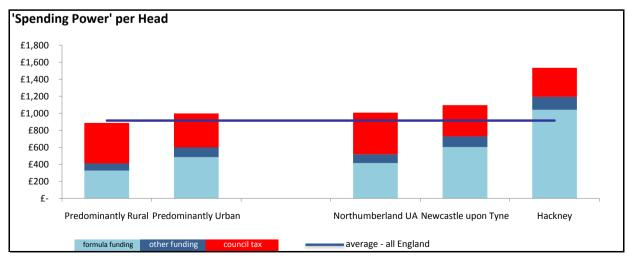
Predominantly Rural £ 324.41 £ 85.21
Predominantly Urban £ 486.96 £ 114.34
Average (All England) £ 390.49 £ 100.60

Northumberland UA Newcastle upon Tyne Hackney Formula Other Grants
f 414.85 f 102.90
f 602.71 f 125.60
f 1,041.39 f 152.85



Council Tax per Head Comparison

Predominantly Rural £ 488.12 Predominantly Urban £ 398.10 Average All England £ 423.09 Northumberland UA £ 488.82 Newcastle upon Tyne £ 367.17 Hackney £ 339.97



'Spending Power' per Head Comparison

Predominantly Rural £ 897.75 Predominantly Urban £ 999.40 Average All England £ 914.18 Northumberland UA £ 1,006.57 Newcastle upon Tyne £ 1,095.48 Hackney £ 1,534.21