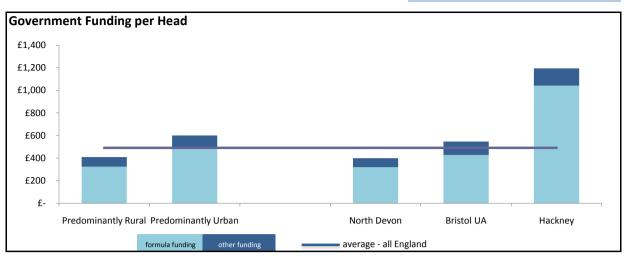
Analysis of Council Funding, Council Tax and Spending Power by Local Authority

Authority: North Devon

First Comparator: Second Comparator: Hackney

Bristol UA



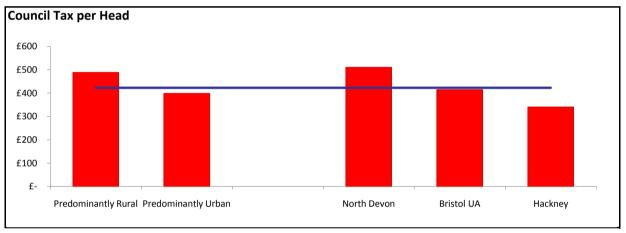
Funding per Head Comparison

Predominantly Urban £ 999.40

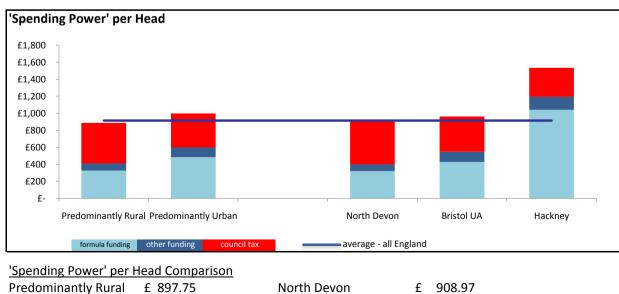
£ 914.18

Average All England

	<u>Formula</u>	<u>Oth</u>	ner Grants		For	mula	<u>Otł</u>	ner Grants
Predominantly Rural	£ 324.41	£	85.21	North Devon	£	320.26	£	78.76
Predominantly Urban	£ 486.96	£	114.34	Bristol UA	£	427.71	£	119.30
Average (All England)	£ 390.49	£	100.60	Hackney	£	1,041.39	£	152.85



<u>Comparison</u>			
£ 488.12	North Devon	£	509.95
£ 398.10	Bristol UA	£	414.20
£ 423.09	Hackney	£	339.97
	£ 488.12 £ 398.10	£ 398.10 Bristol UA	£ 488.12 North Devon £ £ 398.10 Bristol UA £



Bristol UA

Hackney

£ 961.21

£ 1,534.21