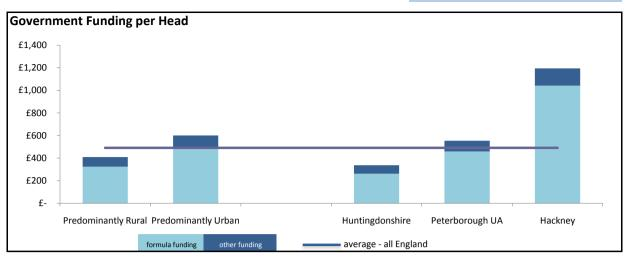
Analysis of Council Funding, Council Tax and Spending Power by Local Authority

Authority: Huntingdonshire

First Comparator: Peterborough UA Second Comparator: Hackney



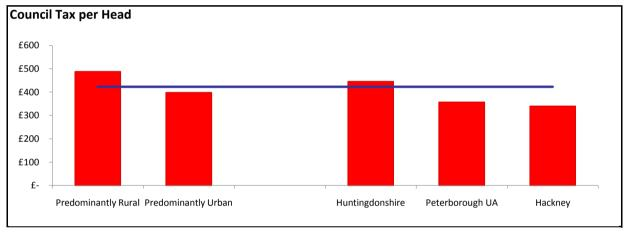
Funding per Head Comparison

Predominantly Urban £ 999.40

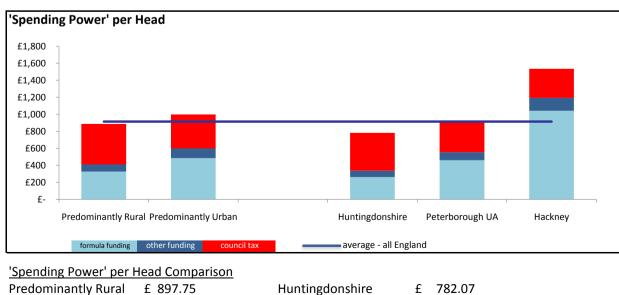
£ 914.18

Average All England

	<u>Formula</u>	<u>Ot</u> ł	ner Grants		For	<u>mula</u>	<u>Ot</u> ł	<u>ner Grants</u>
Predominantly Rural	£ 324.41	£	85.21	Huntingdonshire	£	261.39	£	75.43
Predominantly Urban	£ 486.96	£	114.34	Peterborough UA	£	459.58	£	94.61
Average (All England)	£ 390.49	£	100.60	Hackney	£	L,041.39	£	152.85



Council Tax per Head Comparison									
Predominantly Rural	£ 488.12	Huntingdonshire	£	445.25					
Predominantly Urban	£ 398.10	Peterborough UA	£	356.66					
Average All England	£ 423.09	Hackney	£	339.97					



Peterborough UA

Hackney

£ 910.85

£ 1,534.21