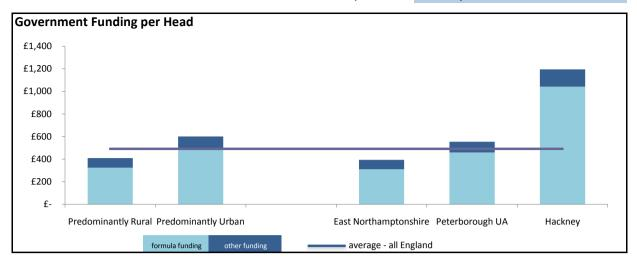
Analysis of Council Funding, Council Tax and Spending Power by Local Authority

Authority: East Northamptonshire

First Comparator:
Second Comparator:

Peterborough UA

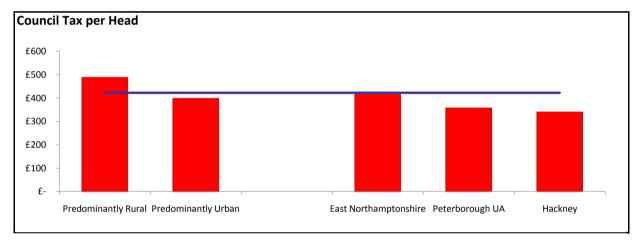
Hackney



Funding per Head Comparison

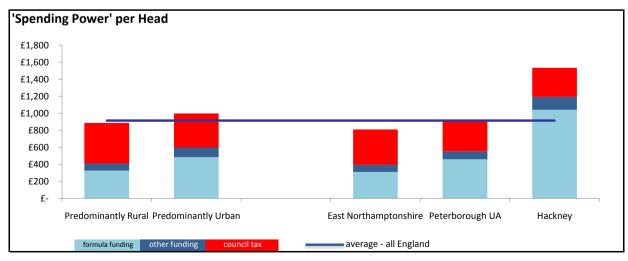
Predominantly Rural £ 324.41 £ 85.21
Predominantly Urban £ 486.96 £ 114.34
Average (All England) £ 390.49 £ 100.60

East Northamptonshire f 310.84 f 82.75
Peterborough UA f 459.58 f 94.61
Hackney f 1,041.39 f 152.85



Council Tax per Head Comparison

Predominantly Rural £ 488.12 Predominantly Urban £ 398.10 Average All England £ 423.09 East Northamptonshire £ 416.20 Peterborough UA £ 356.66 Hackney £ 339.97



'Spending Power' per Head Comparison

Predominantly Rural £ 897.75 Predominantly Urban £ 999.40 Average All England £ 914.18 East Northamptonshire £ 809.78 Peterborough UA £ 910.85 Hackney £ 1,534.21