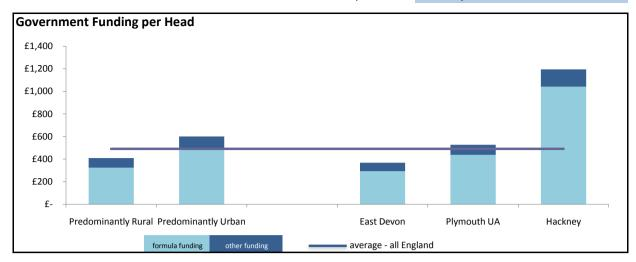
Analysis of Council Funding, Council Tax and Spending Power by Local Authority

Authority: East Devon

First Comparator: Second Comparator:

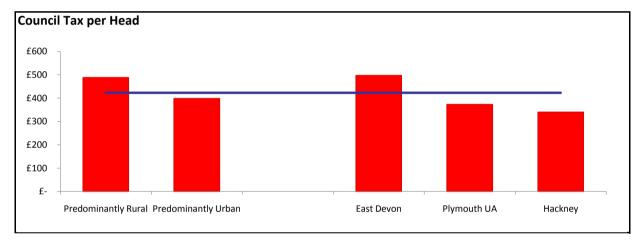
Plymouth UA Hackney



Funding per Head Comparison

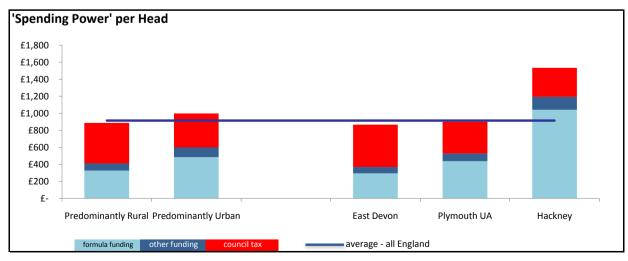
Predominantly Rural £ 324.41 £ 85.21
Predominantly Urban £ 486.96 £ 114.34
Average (All England) £ 390.49 £ 100.60

East Devon Plymouth UA Hackney Formula Other Grants f 293.65 f 75.22 f 437.59 f 89.03 f 1,041.39 f 152.85



Council Tax per Head Comparison

Predominantly Rural £ 488.12 Predominantly Urban £ 398.10 Average All England £ 423.09 East Devon £ 496.96 Plymouth UA £ 372.86 Hackney £ 339.97



'Spending Power' per Head Comparison

Predominantly Rural £ 897.75
Predominantly Urban £ 999.40
Average All England £ 914.18

East Devon £ 865.83
Plymouth UA £ 899.49
Hackney £ 1,534.21